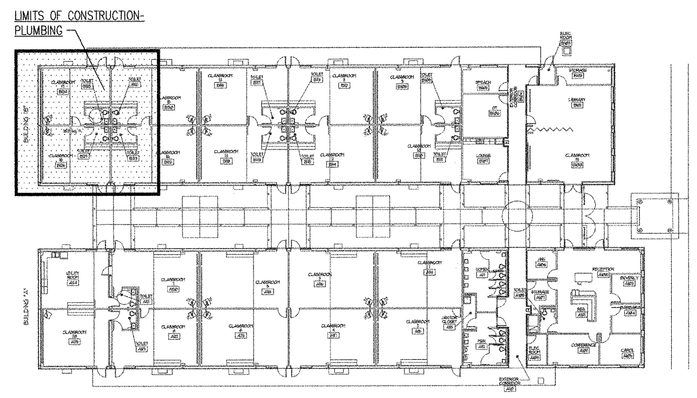

L11	OVERALL / KEY PLAN
NTS	

SHEET NOTES

1. POINT OF CONNECTION TO EXISTING SANITARY PIPING.
2. POINT OF CONNECTION TO EXISTING VENT PIPING.
3. POINT OF CONNECTION TO EXISTING CW PIPING.
4. CONNECT HW SUPPLY TO SINK AND DISHWASHER AT UNDERCOUNTER LEVEL.
5. CONNECT DISHWASHER DRAIN TO SINK DRAIN PIPING AT UNDERCOUNTER LEVEL.

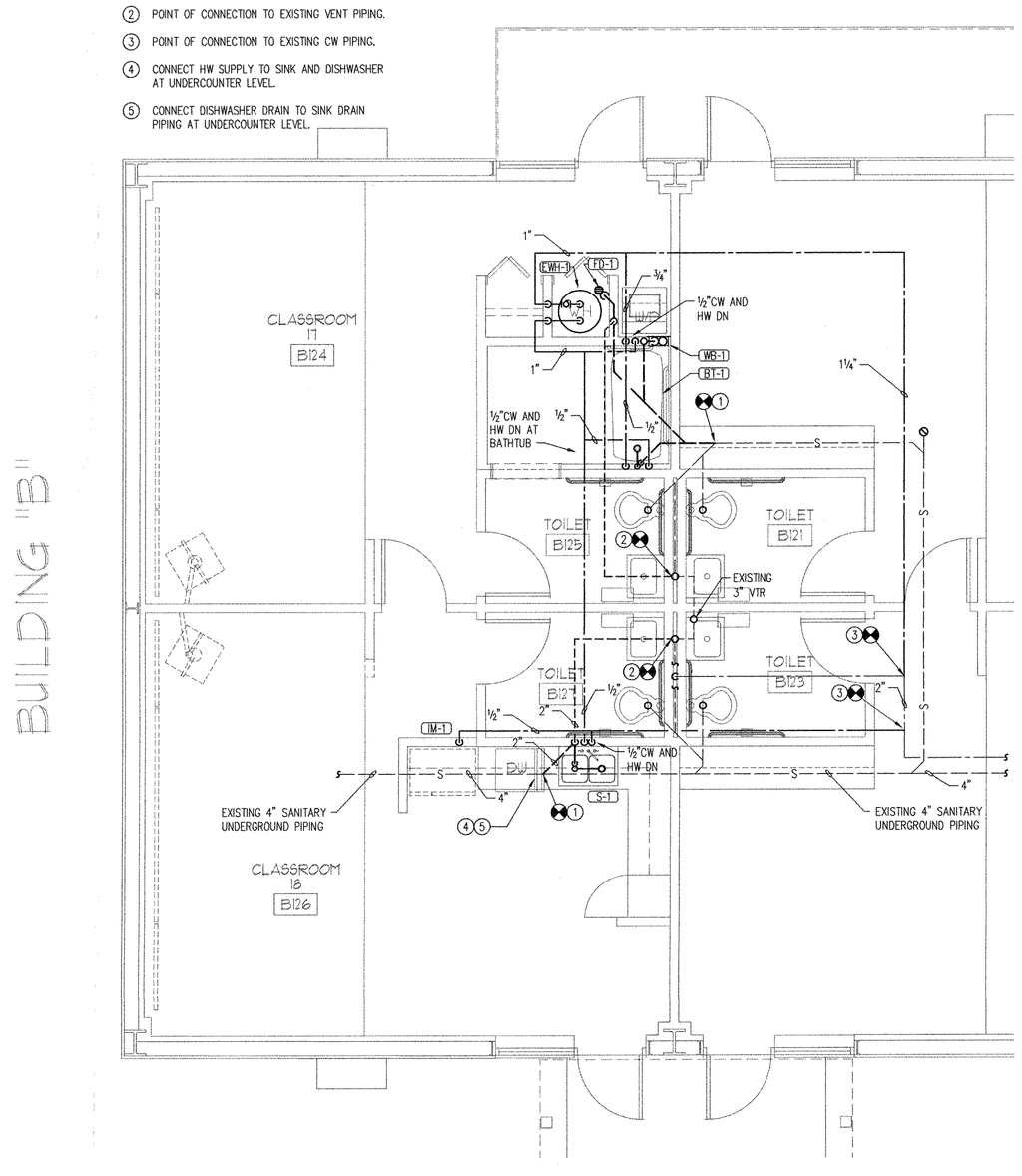

A4	FLOOR PLAN - PLUMBING
1/4"=1'-0"	

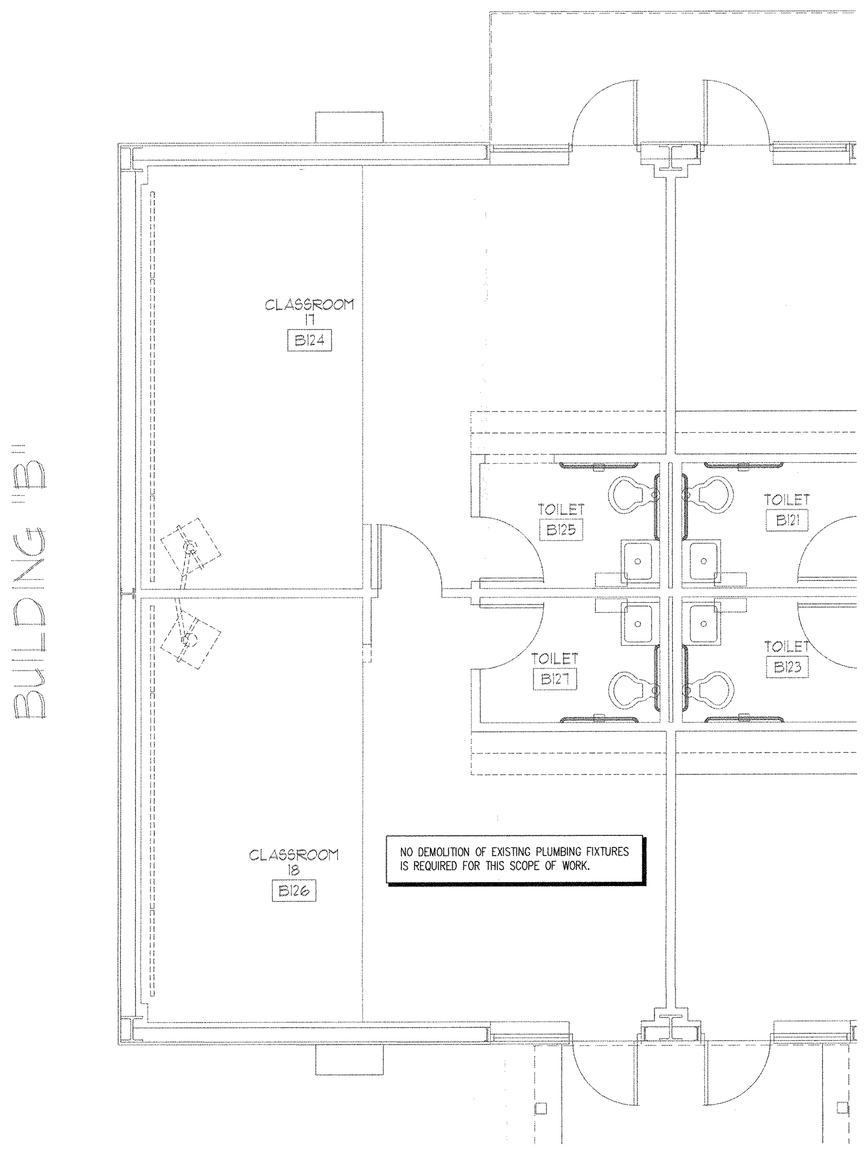

A11	DEMO PLAN - PLUMBING
1/4"=1'-0"	

TLC ENGINEERING FOR ARCHITECTURE
1717 S. Orange Avenue
Suite 300
Orlando, Florida 32806
Phone: 407-841-9050
Fax: 407-425-7367
www.tlc-engineers.com
© Copyright 2005 TLC Engineering for Architecture, Inc.
EB #0000015 TLC NO: 106047

SEAL

Clifton John Alford, P.E.
Florida License #46515
Seal

PRINCETON HOUSE CHARTER SCHOOL
ORLANDO, FLORIDA

HuntonBrady ARCHITECTS

DATE	SUBMISSION / REVISION	NO.

PLUMBING PLAN NEW/DEMO

PROJ. NO. 0107.00 SHEET
DRAWN DGT
P111

Copyright HuntonBrady Architects P.A. All Rights Reserved. 800 N. Magnolia Ave., Suite 600, Orlando, Florida 32803 (407) 839-0886 (407) 839-1709/Fax www.huntonbrady.com License AAC0017144

M:\2006-Jobs\106047-Princeton House School 2006\CAD-MEP\Sheets\ P111.dwg 06/13/06 08:24 luke.nordanian-999999999